Year7 Art & Design



Blue


green

Green

YEAR 7 FORMAL ELEMENTS

Tasks: Skills: Shading, hatching/ crosshatching

- 1. Create a tone grid using pencil/pen. Make a pencil/pen copy of the tone ball
- 2. Make a pencil/pen copy of the crosshatch study





Yellow

'ellow-

green









Tasks: Knowledge and understanding. Research on artists

- Giorgio Morandi
- Albrecht Durer
- Vincent van Gogh
- Henri Matisse
- William Morris

Produce a double page spread in your sketchbook or an A4 word/publisher document

- **Facts**

- Materials /media
- Link with key words

Tasks: Skills: Copies of artists references.

Use pencil, pen, colouring crayons, water colours, oil pastels to make a copy of the artist reference.

Task: Knowledge and understanding. Learn the basic colour theory rules.

- **Pictures**
- Dates
- Size/scale
- used
- Question /opinions
- The most important bit of the art work?



KEY WORDS

| TONE | The lightness or darkness of something |
|---------|---|
| COLOUR | Primary, Secondary, Tertiary and Complementary Colours |
| LINE | Line can define a shape, pattern, movement, tone or texture. |
| FORM | A 3D shape or the way that something is shaded to look realistic. |
| PATTERN | A design that is created by repeating lines, shapes, tones of colour. |
| SHAPE | A shape enclosed by a line. Geometric or irregular. |
| TEXTURE | How something 'actually' or 'visually' feels. |


Task: Learn the facts about basic Colour theory:

Primary colours are red, blue, yellow.


Secondary colours are purple, orange, green. Secondary colour mixing:

- Red and blue = purple
- Red and yellow= orange
- Blue and yellow = green
- Tertiary colours are when you mix one primary with a secondary or two secondary colours.
- To get a BROWN mix all the primary colours together.
- Black and white are non colours.
- Complementary(opposite each other on the colour wheel)The colour pairings are:
- Red and green
- Purple and yellow
- Blue and orange
- Warm colours are reds though to yellows browns and tans. Warm colour come forward.
- Cool colours are from blue green through blue violet and most greys. Cool colours go backwards(recede).

Tone: Shading . Blended tone / crosshatch. Copying task.







Copying task: Vincent van Gogh 'Vase with Daisies and Anemones'. Paris. Summer 1887 .Oil on canvas 61x38cm



Line: Albrecht Durer: Copying task. Pen /pencil.





Pattern: William Morris: Copy and colour task.



Shape: Henri Matisse: copy and collage task.

